The Comparative and Comprehensive Analysis of Electrocution-Related Deaths in İzmir (2010-2012)

İzmir'de (2010-2012) Meydana Gelen Elektrik Çarpmasına Bağlı Ölümlerin Karşılaştırmalı ve Kapsamlı Analizi

ABSTRACT Objective: Electrocution continues to be a serious health and medico-legal problem in Turkey and other developing countries. We have aimed to define regional data and preventive measures for electrocution-related deaths (ERDs), and to review international and national literature. **Material and Methods:** We retrospectively reviewed autopsy reports, the crime scene investigation data and knowledge obtained from eyewitnesses for ERDs between 1 January 2010 and 31 December 2012 of the Izmir Morgue Department. **Results:** 83 cases were evaluated. 95.2% of them were males. The manner of death was accident in 98.8% of cases, and suicide in one case. Majority of accidents were occupational (65.1%). Of all ERDs, 79.9% were dead on arrival at hospital. 43.9% of deaths occurred in the summer. Low-voltage current was involved in 74.7% and high-voltage in 25.3% of the upper limbs. **Conclusion:** Many of the accidental ERDs in this study were readily preventable with improve of workplace safety inspections and installation of home security inspection in addition to training activities. We think that the efforts for preventing of occupational and domestic accidents will be prevent many fatal electrocutions at the same time.

Key Words: Electric injuries; autopsy; burns, electric; death; prevention&control

ÖZET Amaç: Elektrik çarpmaları Türkiye'de ve diğer gelişmekte olan ülkelerde ciddi bir sağlık sorunu ve adli tıbbi problem olmaya devam etmektedir. Bu çalışmada, elektrik çarpmasına bağlı ölümler (EÇBÖ) için bölgesel verileri ve önleyici tedbirleri tanımlamayı ve uluslararası ve ulusal literatürü gözden geçirmeyi amaçladık. **Gereç ve Yöntemler:** Bu çalışmada, 1 Ocak 2010 ve 31 Aralık 2012 tarihleri arasında İzmir Morg İhtisas Dairesi'nde otopsi uygulanmış olgulara ait otopsi raporlarını, olay yeri inceleme verilerini ve görgü şahitlerinden elde edilmiş bilgileri retrospektif olarak gözden geçirdik. **Bulgular:** 83 olgu değerlendirildi. Onların %95,2'si erkekti. Olayın orijini olguların %98,8'inde kaza ve bir olguda intihar idi. Kazaların büyük çoğu (%65,1), iş kazalarına bağlı idi. Tüm EÇBÖ'lerin, %79,9'u hastaneye ölü duhul etmişti. EÇBÖ'lerin %43,9'u yaz aylarında meydana gelmişti. Olguların %74,7'i düşük voltajlı akımlara, %25,3'ü yüksek voltajlı akımlara maruz kalmıştı. Elektrik akımı lezyonları olguların %81'inde görülmüştü ve onların çoğu (%59,3) üst ekstremitelere yerleşmişti. **Sonuç:** Bu çalışmada yer alan kaza ile ilişkili EÇBÖ'lerin çoğu, eğitim faaliyetlerine ek olarak, iş yeri güvenlik denetimlerinin artırırlması ve ev güvenlik denetimlerinin kurulması ile kolayca önlenebilirdi. Biz, iş ve ev kazalarının önlenmesine yönelik çabaların, aynı zamanda pek çok elektrik çarpması olayına engel olacağını düşünüyoruz.

Anahtar Kelimeler: Elektrik yaralanmaları; otopsi; yanıklar, elektrik; ölüm; önleme ve kontrol

Turkiye Klinikleri J Foren Med 2014;11(1):7-17

Copyright $\ensuremath{\mathbb{C}}$ 2014 by Türkiye Klinikleri

lectricity is an essential part of the daily life of modern society.¹ Despite
the widespread use of electricity, electrocution-related deaths (ERDs)
are not as common as expected, in relation to extensive legislation to

Mahmut AŞIRDİZER,^a Tarık ULUÇAY,^a Yıldıray ZEYFEOĞLU,^a Mustafa DALGIÇ,^b Murat KÖKER,^b Mehmet Sunay YAVUZ^a

İlknur YILMAZ KAHRAMAN.^a

^aDepartment of Forensic Medicine, Celal Bayar University Faculty of Medicine, Manisa ^bBranch of Council of Forensic Medicine, İzmir

Geliş Tarihi/*Received:* 20.11.2013 Kabul Tarihi/*Accepted:* 04.03.2014

Yazışma Adresi/*Correspondence:* Mahmut AŞIRDİZER Celal Bayar University Faculty of Medicine, Department of Forensic Medicine, Manisa, TÜRKİYE/TURKEY masirdizer@yahoo.com ensure electrical safety, in developed countries.^{2,3} On the other hand, electrocution has been a problem in terms of health and socio- economics with devastating complications and long-term socioeconomic impact, and the rate of morbidity and mortality is still high in the developing countries.^{1,4-6}

It is reported that injuries due to electrocutions are 4-7% of all admissions to burn centers; people more than 5000 visit annually the emergency departments in the United States.^{7,8} In Canada, the annually incidence of electrocution-related injuries was reported to be 0.24 per 100 000 population, whilst the average incidence rate of non-fatal childhood electrocution was reported to be 53.2 per 100 000 population-year in Bangladesh.^{4,9}

In various studies which reported from several countries and Turkey, various indicators about mortality rates of ERDs are still observed very high as much as cannot be ignored. These indicators are considered in detail in the discussion section of this study.^{1-3,5-7,10-22}

In the ERDs, diagnosis of cause and manner of death is very important in criminal and compensation cases. Additionally, these provide extremely important clues for preventive measures in the occupational, environmental and domestic accidents.

In this study we aimed: to define regional data and preventive measures for ERDs, and to review international and national literature.

MATERIAL AND METHODS

This retrospective study includes the reports of medico-legal deaths which were autopsied according to public prosecutor request at Morgue Department of the Council of Forensic Medicine, Izmir, Turkey. The causes of death of 83 cases (1.34%), among 6,175 medico-legal autopsies performed during the period of 1 January 2010 and 31 December 2012 (three years), were defined to be ERDs. These 83 cases were accepted to be subjects of this study.

The population of Izmir was 4.005.459 according to Turkish Population Statistics-2012 (http://www.tuik.gov.tr/PreIstatistikTablo.do?istab _id=1590). In this study, retrospective data were collected from the autopsy reports, and hospital records, crime scene investigation data and knowledge obtained from eyewitnesses were reviewed for type of voltage and additional information.

The cases were evaluated according to age, gender, the duration of hospitalization before death, the manner of death, place and season of electrocution, voltage type of electric current responsible for the deaths, rate of electrical burns and/or current marks, body region distribution, existence of associate traumas, and potential risk factors for fatal injury.

Most of electricity supplies in Turkey use 110– 380 volts (usually, 220 V, 50 Hz) so that this is classified as low voltage (50-1000 V) and high voltage (>1000 V).¹⁸ In this article, these criteria were used to determine the type of voltage.

This article was performed by permission of the Presidency of Scientific Board of Council of Forensic Medicine (Approval date: 2 May 2013; Approval number: B.03.1.ATK.0.01.00.08/263).

All statistical analysis was performed with the use of the SPSS-15 computer program. The Mann-Whitney test was used for comparison of continuous data, and the χ^2 test was used for comparison of noncontinuous data. A "p" value less than 0.05 was considered statistically significant.

RESULTS

3-year study period between 1 January 2010 and 31 December 2012, there were 83 ERDs. The cases represented approximately 1.34% of all medico-legal autopsy cases performed in the Morgue Department of the Council of Forensic Medicine, Izmir. In this series, the average annual number of ERDs was 27.67 and average annual incidence of ERDs per 100,000 populations was 0.69.

The evaluation of 83 ERDs, with ages ranging from 1 to 80 years with a mean age of 33.4 ± 15.2 years, showed that the vast majority (n=79; 95.2%) were male (p=0.000). Most of victims (n=20; 24.1%)

were aged 31-40 years (p=0.000) and almost half of them were aged between 21 and 40 years (n=39; 47%) (Figure 1).

Of all ERDs, 66 (79.9%) were dead on arrival at hospital, 11 (13.3%) died during treatment within 24 hours, 6 (7.2%) died during treatment after 24 hours (p=0.000). In this series, the longest period of hospitalization after the electrocution was 38 hours.

Out of ERDs, 54 (65.1%) were occupational accidents, 19 (22.9%) were home accidents and 9 (10.8%) were environmental accidents. Suicide was responsible for only one death (1.2%) and no homicide was identified (p=0.000).

Occupational electrocutions were the most common among the employees in electrical services (n=15; 27.8%) (p>0.1), followed by industrial settings (n=13; 24.1%), construction (n=10; 18.5%), agricultural or horticultural activities (n=8; 14.8%), cleaning services (n=4; 7.4%), navigation (n=2; 3.8%), roofing (n=1; 1.8%) and mining (n=1; 1.8%)(p=0.000).

Majority of the home accidents (n=13; 68.4%) occurred in the indoor areas of home (p=0.108), including two cases during repairs and thirteen cases during daily activities. Out of 6 ERDs occurred in the outdoor areas, 3 were injured during repairs on the roofs of homes; 3 were injured during the activities in the gardens.

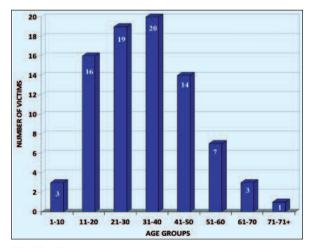


FIGURE 1: The distribution of victims according to age groups.

Among environmental accidents, four deaths (44.5%) were due to the lightning shock. Two victims (22.2%) exposed to the electrical shock from power line fell down the ground in the street. Two victims (22.2%) were injured while stealing power lines. One case (11.1%) was injured due to electrocution from electrical pole (p=0.550).

Considering the contact details of 79 ERDs except for lightning strikes, deaths were caused most frequently by touching electrical wires (n=45, 57.0%), followed by touching electrical cables (n=7; 8.9%), electrical poles (n=6; 7.6%), transformers (n=2; 2.5%), dynamo at workplace (n=2; 2.5%), electrical outlets (n=2; 2.5%), when replacing bulbs (n=2; 2.5%). Thirteen cases (16.5%) injured by touching electrical devices (2 electrical washing machines, 2 power saws, 2 hair-dryers, 2 refrigerators, 1 electrical water heater, 1 elevator, 1 vacuum cleaner, 1 ventilator, 1 milking machine) (p=0.000).

The majority of all ERDs occurred in the summer (n=36; 43.9%) (p=0.000), especially in June (n=14; 17.1%) (p=0.002) (Figure 2).

Voltage of electrical current could not be defined in four cases due to deficiency of the crime scene investigation data. Four cases had died due to the lightning shock. The rest 75 cases were evaluated according to voltage of electrical current. It was observed that low-voltage current (50–1000 V) was involved in 74.7% (n=56) and high-voltage current (>1000 V) in 25.3% (n=19) of the cases (p=0.000).

The electrocution lesions were verified in 68 cases (81.0%). The classification of them according to voltage of electrical current and type of electrocution lesions are presented at Table 1. Fifteen victims lacking electrical burns in the low-voltage group were found in a wet environment or had had wet extremities.

There were more than one electrocution lesion in some victims, and more than one body parts were involved in some cases. When body parts were divided into six areas as head and neck, chest, abdomen and gluteus, upper limbs, lower limbs, genitals; it was observed that 59.3% of electrical lesions were located on the upper limbs (in espe-

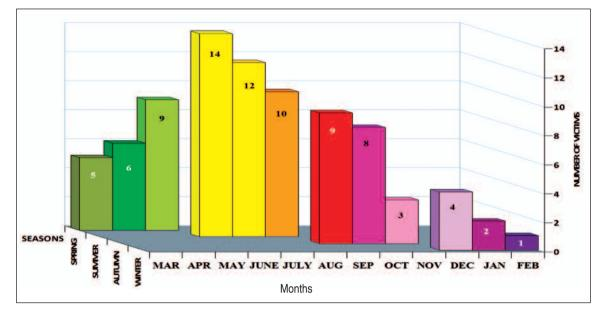


FIGURE 2: The distribution of victims according to seasons and months.

TABLE 1: The classification of electrocution lesions according to voltage of electrical current and their types.								
Lesion	Low n (%)	High n (%)	Undetermined n (%)	Lightning n (%)	Total n (%)			
Contact Lesions	38* (67.9)	7* (36.8)	0	0	45 (54.2)			
Arching Burns0Non-Specific Burns7 (12.5)	2*(10.6)	0	0	2 (2.4)				
	10 (52.6)	2 (50.0)	2** (50.0)	21 (25.3)				
No Electrical Lesions 11 (19.6)		0	0 2 (50.0)		15 (18.1)			
Total	56 (100.0)	19 (100.0)	4 (100.0)	4 (100.0)	83 (100.0)			

p=0.000.

*Non-specific burns in the some of these cases were ignored in this table; ** One of lightning-shock cases showed the characteristic fern pattern at the skin of the chest and abdomen).

cially, on hands (43.5%)), 26.1% on the lower limbs (in especially, on feet (13.2%)), 7.1% on the chest, and 4.4% on the abdomen and gluteus and 3.1% on head and neck. No genital lesion was identified (p=0.000) (Figure 3). Nineteen (42.2%) of contact lesions which were macroscopically determined were confirmed histomorphologically. External and/or visceral petechial hemorrhages were defined in 23 (27.7%) of the cases.

In 9 cases (10.8%), there were the findings of the multiple traumas due to falls during the electrocution. Traces of hesitation which were formed with a cutting tool were observed in the forepart of the left wrist in the suicidal case.

In toxicological analysis, ethyl alcohol was determined in 3 cases (3.6%) (range: 44-54 mg/dL);

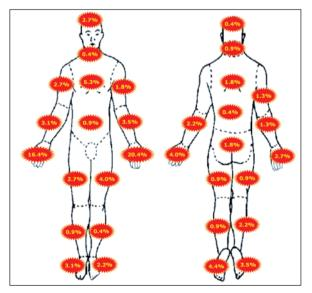


FIGURE 3: The distribution of electrical burns and/or current marks according to body regions.

delta9-tetrahydrocannabinol (THC) in blood of one victim (104 ng/mL) and in urine of one another victim.

DISCUSSION

Electrocution continues to be a serious health and medico-legal problem in our ceuntry and other developing countries.^{1,4,5,18} In this study, the average annual number of ERDs (27.67) was found as higher than almost all of previous studies (ranged from 0.46 to 25.5), except for study in Tehran (59.0).^{1-3,5-7,10-22} The average annual incidence of ERDs per 100 000 populations was 0.69 and the average annual rate of ERDs among all autopsy cases was 1.34%. In previous studies, the average annual incidence per 100 000 population ranged from 0.17 to 4.4 and average annual rate ranged from 0.1% to 2.02% (Table 2).^{1,2,7,11,13-15,18,19,21,22} In another study performed in Izmir between 1983-1992, the average annual rate of ERDs among all autopsy cases was reported as 1.84.23 This proportional change can be considered as a sign of the trend of a decline in ERDs in Izmir. Nonetheless, the rate of ERDs is higher than many cities in Turkey. We think that, the diversity and sheer number of workspaces of industrial, agricultural and transport sectors (Izmir port etc.) in Izmir are causes of high rate of workrelated accidents, such as electrocutions, at the same time.

Our study has demonstrated a significantly higher rate of ERDs in males (n=79; 95.2%) compared with females (n=4; 4.8%) (p=0.000). In previous studies which were performed in several countries and several cities of Turkey, the rate of male electrocutions ranged from 62.5% to 100% (more than 90% in 10 of 24 studies).^{1-7,9-25} The reason for such a marked male predominance in a variety of studies from different communities was explained with the fact that males were more likely to use a variety of electrical equipment in the work and domestic environment.^{3,14}

According to several studies, the mean ages of the victims ranged from 20.7 to 49.2, and most of the victims accumulated between the age of 20 and 50 years.^{1-3,5-7,9-16,19-22} In the present study, the mean age of victims was found 33.4. The majority of victims were aged between 31 and 40 years (p=0.000) and almost half of the victims accumulated between the age of 21 and 40 years (n=39; 47%). People in this age group are active in workplaces and in social life, and they are susceptible to exposure to electrical shock.

In the present study, 79.5% of cases were dead on arrival at hospital (p=0.000). This rate was defined as 67.5% in study of Akcan et al., 82.1% in study of Tirasci et al., 88% in study of Shaha et al., 91.9% in study of Bailey et al., 92.6% in study of Sheikhazadi et al., 96.07% in study of Gupta et al., and 98% in study of Rautji et al.^{1,7,13,15,16,18,20} This was accepted as an indicator of mortality in the electrical shocks.¹⁴ Electrocution causes death as a result of asystole, ventricular fibrillation or respiratory arrest secondary to titanic contraction of respiratory muscles, or damage to central respiratory control due to one or combination of electric shock, burn injuries caused by arc light and injuries caused by falls from a height due to electric shock.^{17,18,26,27} As a consequence, death usually occurs instantly at the crime scene or in ambulances during transport.18

In the majority of ERDs, the manner of death is reported as accident; suicides are rare (from 0 to 29.2%) and homicides are extremely rare (from 0 to 5.4%) in the literature (Table 2).^{1-3,5-7,10-22} Additionally, there were few case reports about suicidal electrocution and few case reports about accidental fatal electrocutions during autoerotic practice in the literature.²⁸⁻³⁸ In the present study, the rates were found as 98.8% for accidents and 1.2% for suicides (p=0.000). No homicide and accidental autoerotic death were identified.

It was reported that, majority of accidental electrocutions occur in the homes and work-places¹⁹ (Table 2). Additionally, the rates of electrocution were reported 1.5% among all occupational accidents, 1.1% among all domestic accidents, from 5.2% to 14.6% among work-related deaths, and 4.8% among home-related deaths.³⁹⁻⁴³ In the present study, the rates were found as 65.1% for occupational accidents, 22.9%

	cutions	No identified	0	*=	-	0	0	Undefined	*	4*	0	Undefined	Undefined	Undefined
TABLE 2: Averages for elekctrocution-related deaths (ERDs), manner of electrocutions, type of accidental electrocutions and type of voltage in electrocutions from various countries (white region) and Turkey (gray region).	Type of voltage in electrocutions	 8	0	22 (45.8%)	15 (15.8%)	291** (100.0%)	0	Undefined Un	24 (66.7%)	18 (21.2%)	35 (27.8%)	Undefined Un	Undefined Un	Undefined Un
	of voltage		5 0%)				***						Undefined Und	fined Und
	Type	Low Voltage n (%)	295 (100.0%)	26 (54.2%)	d 80 (84.2%)	0	351*** (100.0%)	Undefined	12 (33.3%)	67 (78.8%)	4 91 (72.2%)	Undefined	Undet	I Undet
of voltag	tions	No identified	0	0	Undefined	0	0	0	0	+	Undefined	0	0	Undefined Undefined
and type	al electrocu	Environ- mental Accidents n (%)	22 (7.7%)	2 (4.0%)	Undefined	29 (11.3%)	1 (0.3%)	27 (23.9%)	4 (16.0%)	0	Undefined	19 (19.6%)	3 (4.2%)	Undefined
rocutions	Type of accidental electrocutions	Domestic Accidents n (%)	75 (26.3%)	19 (39.0%)	Undefined	114 (44.5%)	274 (85.1%)	25 (22.1%)	10 (40.0%)	66 (75.0%)	Undefined	75 (73.5%)	19 (26.8%)	Undefined Undefined
ental elect region).	Type	Occupa- tional Accidents n (%)	188 (66.0%)	29 (58.0%)	Undefined	113 (44.2%)	47 (14.6%)	61 (54.0%)	11 (44.0%)	22 (25.0%)	Undefined	7 (6.9%)	49 (69.0%)	Undefined
e of accide key (gray		No identified	0	0	0	18 (6.2%)	3 (0.9%)	0	0	3 (3.4%)	0	0	0	0
s (ERDs), manner of electrocutions, type of accidental ele various countries (white region) and Turkey (gray region).	Manner of electrocution	The rate of homicides n (%)	0	0	2 (2.0%)	0	0	0	2 (5.4%)	0	0	0	0	0
of electroc white regic		The rate of suicides n (%)	10 (3.4%)	9 (15.3%)	28 (29.2%)	17 (5.8%)	26 (7.4%)	11 (8.9.0%)	10 (27.0%)	12 (13.5%)	3 (2.4%)	1 (1.0%)	12 (14.4%)	1 (0.7%)
, manner (ountries ()		The rate of accidents n (%)	285 (96.6%)	50 (84.7%)	66 (68.8%)	256 (88.0%)	322 (91.7%)	113 (91.1%)	25 (67.6%)	74 (83.1%)	123 (97.6%)	101 (99.0%)	71 (85.6%)	152 (99.3%)
ns (ERDs) various c		Average Annual Rate of ERDs Among all Autopsy Cases (%)	0.60	Undefined	Undefined	Undefined	Undefined	0.10 - 0.40	Undefined	Undefined	Undefined	2.02	0.40	1.98
elated deat	Averages	Average Annual Incidence of ERDs per 100,000 Population	0.70	0.17	Undefined	Undefined	Undefined	Undefined	Undefined	0.36	Undefined	4.40	0.40	Undefined
ocution-re		Average Annual Number of ERDs	59.00	2.68	3.20	7.10	8.56	20.70	1.37	4.45	25.20	20.40	16.60	25.50
for elekctr		Number of Cases	295	59	96 Adults	291**	351***	124	37	89	126	102	83	153
Averages		Study Period	2002-2006 (5 years)	1982-2003 (22 years)	1973-2002 (30 years)	1965-2006 (41 years)	1965-2006 (41 years)	1987-1992 (6 years)	1972-1997 (27 years)	1991-2010 (20 years)	2001-2004 (5 years)	2004-2008 (5 years)	2008-2012 (5 years)	1996-2001 (6 years)
ABLE 2: /		City or District/ Country	Tehran/ Iran	Northern Ireland	Adelaide/ Australia	8 districts of the Republic of Bulgaria	8 districts of the Republic of Bulgaria	Quebec/ Canada	Munster/ Germany	Zagreb County/ Croatia	Gauteng/ South Africa	Gujarat/ India	Lucknow/ India	South Delhi/India
F		Reference Number	-	5	с	ى	Q	7	10	11	12	13	14	15

Turkive	Klinikleri	J Foren	Med	2014;11(1)

FABLE 2: Continued.

THE COMPARATIVE AND COMPREHENSIVE ANALYSIS OF ELECTROCUTION-RELATED DEATHS

0

No identified

Undefined

Undefined

0

0

0

Undefined

0

* Unidentified cases were not included in percentage calculations ** This series was related only high voltage electrocutions.	*** This series was related only low voltage electrocutions.
---	--

Type of voltage in electrocutions Undefined Undefined Undefined 17 (27.0%) 20 (16.9%) 5 (12.8%) 16 (59.2%) 3 (8.1%) High Voltage n (%) Undefined Jndefined Jndefined 98 (83.1%) 34 (91.9%) 34 (87.2%) 46 (73.0%) 11 (40.8%) Low Voltage n (%) No identified Undefined 0 * 0 0 -* 0 0 Type of accidental electrocutions Accidents i n (%) Undefined 8 (22.9%) 6 (15.4%) 37 (30.1%) Environ-mental 29 (24.5%) 3 (20.0%) 10 (37.0%) 2** (3.9%) Domestic Accidents n (%) Undefined 4 (26.7%) 4 (14.8%) 73 (61.9%) 19 (54.2%) 13 (33.3%) 56 (45.5%) 10** (19.2%) Occupa-tional Accidents n (%) Jndefined 30 (24.4%) 13 (48.2%) 16 (13.6%) 8 (22.9%) 20 (51.3%) 40** (76.9%) 8 (53.3%) No identified Undefined 0 0 0 0 0 0 0 The rate ofThe rate ofThe rate ofaccidentssuicideshomicidesn (%)n (%)n (%) Manner of electrocution Undefined 0 0 0 0 0 0 0 Undefined 1 (6.2%) 1 (2.6%) 0 0 0 0 0 Undefined 37 (100.0%) 123 (100.0%) 15 (100.0%) 118 (100.0%) 63 (100.0%) 15 (93.8%) 38 (97.4%) Rate of ERDs Among all Autopsy Cases (%) Undefined Undefined Undefined Undefined Average Annual 1.49 0.80 0.86 1.98 Average An-nual Incidence of ERDs per 100,000 Population Averages Undefined Undefined Undefined Undefined Undefined Undefined Jndefined Undefined Undefined Average Annual Number of ERDs 23.60 0.46 6.17 17.57 7.88 3.00 7.80 Number of Cases 16 Children 37 Children 118 39 133 83 15 27 2002-2006 (5 years) 1999-2004 (6 years) 2002-2006 (5 years) 1996-2003 (8 years) 1996-2000 (5 years) 1996-2000 (5 years) 1967-2001 (35 years) 1996-2002 (7 years) Study Period Coimbatore/ India Diyarbakır/ Turkey Adelaide/ Australia Sivas/ Turkey (Serie-1) Sivas/ Turkey (Serie-2) City or District/ Country Ankara/ Turkey Adana/ Turkey Bursa/ Turkey Reference Number 16 4 8 19 20 23 3 5

for domestic accidents and 10.8% for environmental accidents (p=0.000).

When assessed of occurrence of all electrocutions, we saw that majority of ERDs could be preventable. However it was reported that mostly electrocutions caused by carelessness, misuse or improper maintenance of equipment, and majority of workers and their employers did not recognize the importance of safety training and implementing safe practices.^{1,7,18,44} Cawley and Homce reported that most fatal electrical incidents in the workplaces fall into one of five categories: (a) installation and maintenance not involving power lines; (b) incidental contact of an overhead power line with a handheld object; (c) incidental contact of an overhead power line through mobile equipment; (d) incidental contact with energized circuits other than overhead or buried power lines; and (e) power line installation and maintenance work.⁴¹ Chi et al. reported that, inexperienced workers working smaller companies were more exposed fatal electrocutions due to improperly installed or damaged equipments.42 They stated that, 1) welding workers should be provided with protective shields, protective barriers, or insulating materials to prevent inadvertent contacts with exposed energized parts for preventing improperly installed and damaged equipment injuries; 2) efficient but risky procedures such as moving on top of metal ladders and improper installations of equipment groundings should be discouraged and forbidden; 3) daily inspections of power tools and equipments, electrical maintenance programs, and GFCIs must be implemented by the company and applied by the workers. It is attractive that ¹/₄ of victims who exposed to occupational electrocutions in the present study were employees in the electrical services. In Asirdizer et al.⁴³ reported that, unprotected electrical outlets and electrical wires are important risk factors for home accidents.⁴³ Also, in our study, majority of the home accidents (n=13; 68.4%) occurred in the indoor areas of home (p=0.108) and majority of electrocutions were caused by touching electrical wires (n=45, 57.0%) (p=0.000).

Sometimes, authors encounter with the different types of accidents. However, two cases in our

14

series, eight cases in Iran, 29 cases and one case in Bulgaria, and eight cases in United States were exposed to electrocution during theft from electric utilities.^{1,5,6,45}

In the literature, it was defined that most of electrocutions occurred in summer months (from 32.6% to 66.1%) (Table 3).^{1-3,5,6,9,11-16,19-22} Also, the majority of ERDs occurred in the summer (n=36; 43.9%) (p=0.000), especially in June (n=14; 17.1%) in the present study (p=0.002). The reason for the increase of ERDs in summer was explained with the increase in construction activities and other activities, the decrease of skin resistance in parallel of the increase in sweating, heavy boots and clothing in relation to the temperature rise.^{21,22,44}

In the present study, the voltage of electrical current could not be defined in four cases due to deficiency of the crime scene investigation data. Additionally lightning occurred in the four cases. Seventy-four point seven percent of the rest cases were low voltage (p=0.000). This data is compatible with other studies where low voltage electrocutions ranged from 33.3 to 100% (Table 2).^{1-3,5,6,10-12,16,18,19,21,22}

In electrocution related injuries and deaths, cause of death and tissue damage on the body are affected from several factors: 1) whether electrical circuit is completed or not, 2) electrical current voltage 3) type of electrical current [alternative current (AC), direct current (DR)], 4) the electrical current intensity (amperage), 5) the route of passing the electrical current from the tissues, 6) the period of passing the electrical current from the tissues, 7) the electrical current resistance of tissues.⁴⁵ The external appearance of the electrical wound is associated with the localization of the wound, the width of the body region in contact with electrical current and the amount of electrical current which transmitted to the tissues. The most important obstacle for electric current in the body is the skin that it is more resistant than the internal tissues. Keratin-rich regions of the skin such as foot sole are more resistant to electricity.^{11,46} Exposure to electric current may cause a variety of skin injuries ranging from local erythema to severe burns;

TABLE 3: Distribution of electrocutions according to seasons.										
Reference Number	City or District/Country	Number of Accidental Cases	Spring n= (%)	Summer * n= (%)	Autumn n= (%)	Winter n= (%)				
1	Tehran/Iran	295	56 (19.0%)	119 (40.3%)	72 (24.4%)	48 (16.3%)				
2	Northern Ireland	51	11 (21.6%)	20 (39.2%)	11 (21.6%)	9 (17.6%)				
3	Adelaide/Australia	96 Adults	27 (28.1%)	32 (33.3%)	24 (25.0%)	13 (13.6%)				
5	8 districts of the Republic of Bulgaria	256	Undefined	175 (60.1%)	Undefined	Undefined				
6	8 districts of the Republic of Bulgaria	322	Undefined	232 (66.1%)	Undefined	Undefined				
9	Calgary/Canada	10	Undefined	5 (50.0%)	Undefined	Undefined				
11	Zagreb County/Croatia	89	21 (23.6%)	29 (32.6%)	23 (25.8%)	16 (18.0%)				
12	Gauteng/South Africa	91	25 (27.5%)	31 (34.1%)	18 (19.8%)	17 (18.6%)				
13	Gujarat/India	102	Undefined	52 (51.0%)	Undefined	Undefined				
14	Lucknow/India	83	Undefined	32 (38.6%)	Undefined	Undefined				
15	South Delhi/India	153	Undefined	96 (62.7%)	Undefined	Undefined				
16	Coimbatore/India	118	25 (21.2%)	50 (42.4%)	31 (26.3%)	12 (10.1%)				
19	Ankara/Turkey	39	4 (10.3%)	21 (53.8%)	8 (20.5%)	6 (15.4%)				
20	Diyarbakir/Turkey	123	25 (20.3%)	47 (38.2%)	38 (30.9%)	13(10.6%)				
21	Bursa/Turkey	52	10 (15.9%)	34 (53.9%)	16(25.4%)	3 (4.8%)				
22	Sivas/Turkey	27	6 (22.2%)	11 (40.8%)	8 (29.6%)	2 (7.4%)				

* In this study, June, July and August in the north countries, December, January and February in the south countries, and June, July, August and September (Monsoon) in India was recorded as "Summer".

characteristically, contact lesions that have a central area of blistering surrounded by a blanched area with a rim of hyperemic tissue, producing a 'target' appearance; sparking may also be found when the electrical current passes through the air between the skin and another object. This produces a nodule of burnt keratin that is raised above the surrounding skin surface. These contact lesions are more common in low voltage injuries, whereas severe, non-specific burns are more common in high voltage or lightning accidents.^{3,17,47} If a high-voltage electrocution occurs, or if the current flows for some time, there may be extensive burning or even charring of the body.¹⁷ It was reported that high voltage more often caused the appearance of electrical lesions than low voltage.^{10,11}

Electrical lesions were found in 81% (n=68) in the all ERDs, which is in accordance with results of the previous studies (ranged from 64.1% to 94.6%).^{1-3,10,11,19,21} Typical contact lesions were seen in mostly of low voltage cases whereas nonspecific burns were seen in high voltage cases in our study (p=0.000) in accordance with the literature.^{3,10,11,47}

In presence of large surface area, such as in water, the electrical current mark may not be found at autopsy for water lowers skin resistance and current density.¹⁷ The resistance of wet skin is only 200-300 ohms whereas the resistance of dry skin is around 1000 ohms.¹⁵ Wet extremity was defined as one of primary risk factors for electrocution.^{7-10,12,13} Also, 15 victims lacking electrical burns in the low-voltage group were found in a wet environment or had had wet extremities.

In the present study, majority of electrical lesions located on the upper limbs (59.3%), especially in the hands (43.5%) (p=0.000) in accordance with previous studies (range: from 59% to 74% for upper limbs).^{1,11,18,19,21}

The existence of the multiple trauma due to a fall from a height or other causes and submersions were defined from 1% to 21.6% cases in the previous studies.^{1,11,18,19,21} There were the findings of the multiple traumas due to falls during the electrocution in 10.8% of cases and no submersion in this series.

Alcohol consumption was defined as a preparative factor for electrocution, especially in occupational accidents.^{19,21} In the several studies, the range of cases under the influence of ethyl alcohol during electrocution was reported between 11.1% and 62.5%.^{3,11,19,21} In our study, this rate was quite low (3.6%), but there were two cases used THC, which was not notified in other studies.

CONCLUSION

In this study, it appears that ERDs are in the trend of a decline in Izmir. Nonetheless, the rate of ERDs in Izmir is higher than many cities in Turkey. Occupational and domestic accidents were major causes of ERDs, particularly, in males between the age of 21 and 40 years. The mortality rate is increasing, especially in the summer. In order to reduce accidents due to electrocution, infrastructure problems should be resolved, serious control should be supplied, quality standards should be developed, and training and security measures should be increased.²¹ In addition to training activities, the improve of workplace safety inspections and installation of home security inspection will be an important step for the prevention of home and work-related accidents.^{39,40,43} We think that the efforts for preventing of occupational and domestic accidents will be prevent many fatal electrocutions at the same time.

Acknowledgement

This study was conducted with the approval of the Presidency of the Council of Forensic Medicine; we thank to the Presidency of Council of Forensic Medicine for their supports in usage of materials.

REFERENCES

trical petechiae". Forensic Sci Int 2002; 126(3):210-3.

- Sheikhazadi A, Kiani M, Ghadyani MH. Electrocution-related mortality: a survey of 295 deaths in Tehran, Iran between 2002 and 2006. Am J Forensic Med Pathol 2010;31(1):42-5.
- 2. Lucas J. Electrical fatalities in Northern Ireland. Ulster Med J 2009;78(1):37-42.
- Wick R, Gilbert JD, Simpson E, Byard RW. Fatal electrocution in adults--a 30-year study. Med Sci Law 2006;46(2):166-72.
- Mashreky SR, Rahman A, Khan TF, Svanström L, Rahman F. Epidemiology of childhood electrocution in Bangladesh: findings of national injury survey. Burns 2010;36(7):1092-5.
- 5. Dokov W. Assessment of risk factors for death in electrical injury. Burns 2009;35(1):114-7.
- Dokov W. Electrocution-related mortality: a review of 351 deaths by low-voltage electrical current. Ulus Travma Acil Cerrahi Derg 2010;16(2):139-43.
- Bailey B, Forget S, Gaudreault P. Prevalence of potential risk factors in victims of electrocution. Forensic Sci Int 2001;123(1):58-62.
- VanDenburg S, McCormick GM 2nd, Young DB. Investigation of deaths related to electrical injury. South Med J 1996;89(9):869-72.
- Laupland KB, Kortbeek JB, Findlay C, Kirkpatrick AW, Hameed SM. Population-based study of severe trauma due to electrocution in the Calgary Health Region, 1996-2002. Can J Surg 2005;48(4):289-92.
- 10. Karger B, Süggeler O, Brinkmann B. Electrocution--autopsy study with emphasis on "elec-

- Kuhtic I, Bakovic M, Mayer D, Strinovic D, Petrovecki V. Electrical mark in electrocution deaths -a 20-years study. The Open Forensic Science Journal 2012;5:23-7.
- Blumenthal R. A retrospective descriptive study of electrocution deaths in Gauteng, South Africa: 2001-2004. Burns 2009;35(6):888-94.
- Gupta BD, Mehta RA, Trangadia MM. Profile of deaths due to electrocution: a retrospective study. J Indian Acad Forensic Med 2012;34(1):13-5.
- Kumar S, Verma AK, Singh US. Electrocutionrelated mortality in northern India -A 5-year retrospective study. Egypt J Forensic Sci 2014;4(1):1-6.
- Rautji R, Rudra A, Behera C, Dogra TD. Electrocution in South Delhi: a retrospective study. Med Sci Law 2003;43(4):350-2.
- Shaha KK, Joe AE. Electrocution-related mortality: a retrospective review of 118 deaths in Coimbatore, India, between January 2002 and December 2006. Med Sci Law 2010;50(2):72-4.
- Byard RW, Hanson KA, Gilbert JD, James RA, Nadeau J, Blackbourne B, et al. Death due to electrocution in childhood and early adolescence. J Paediatr Child Health 2003;39(1):46-8.
- Akçan R, Hilal A, Gülmen MK, Cekin N. Childhood deaths due to electrocution in Adana, Turkey. Acta Paediatr 2007;96(3):443-5.
- 19. Cantürk N, Alkurt Alkan N, Cantürk G. [Evalu-

ation of the deaths due to electrical currents which performed autopsies between 2002-2006 years in Ankara]. J Forensic Med 2008; 22(2):1-7.

- Tirasci Y, Goren S, Subasi M, Gurkan F. Electrocution-related mortality: a review of 123 deaths in Diyarbakir, Turkey between 1996 and 2002. Tohoku J Exp Med 2006; 208(2):141-5.
- Türkmen N, Eren B, Fedakar R, Durak D. [Deaths from electrical current injuries in Bursa city of Turkey]. Ulus Travma Acil Cerrahi Derg 2008;14(1):65-9.
- Yücel Beyaztaş F, Demirkan Ö, Çolak S. [The investigation of injury or death cases due to electricity in Sivas city]. J Forensic Med 2001;15(1):1-6.
- Karaali H, Ege B, Ertürk S, Yüce G, Aktaş EÖ, Hancı İH. [The deaths related to electricity]. Kırangil ŞB, editör. 1. Ulusal Adli Tıp Kongresi Poster Kitabı. İstanbul: Adli Tıp Kurumu Başkanlığı; 1999. p.45-51.
- Glatstein MM, Ayalon I, Miller E, Scolnik D. Pediatric electrical burn injuries: experience of a large tertiary care hospital and a review of electrical injury. Pediatr Emerg Care 2013;29(6):737-40.
- Uzün I, Akyildiz E, Inanici MA. Histopathological differentiation of skin lesions caused by electrocution, flame burns and abrasion. Forensic Sci Int 2008;178(2-3):157-61.
- Solarino B, Di Vella G. Electrocution by arcing: a nonfatal case study. Am J Forensic Med Pathol 2011;32(4):324-6.

- Lindström R, Bylund PO, Eriksson A. Accidental deaths caused by electricity in Sweden, 1975-2000. J Forensic Sci 2006;51(6):1383-8.
- Yücel Beyaztaş F, Bütün C, Turan N, Can M, Kukul Güven FM. A suicidal case committed by a specialized electricity mechanism: a case report. Cumhuriyet Med J 2009;31(4): 474-7.
- Bligh-Glover WZ, Miller FP, Balraj EK. Two cases of suicidal electrocution Am J Forensic Med Pathol 2004;25(3):255-8.
- Chan P, Duflou J. Suicidal electrocution in Sydney: a 10-year case review. J Forensic Sci 2008;53(2):455-9.
- Eren B, Türkmen N, Fedakar R, Senel B. Suicidal electrocution using a homemade electrocution device. Kathmandu Univ Med J (KUMJ) 2007;5(1):102-4.
- Fernando T, Winskog C, Byard RW. An unusual pattern of decomposition associated with suicidal electrocution in a bath. J Forensic Sci 2013;58(4):1085-7.
- Schott JC, Davis GJ, Hunsaker JC 3rd. Accidental electrocution during autoeroticism: a shocking case. Am J Forensic Med Pathol 2003;24(1):92-5.
- 34. Tan CT, Chao TC. A case of fatal electrocution

during an unusual autoerotic practice. Med Sci Law 1983;23(2):92-5.

- Cooke CT, Cadden GA, Margolius KA. Autoerotic deaths: four cases. Pathology 1994; 26(3):276-80.
- Klintschar M, Grabuschnigg P, Beham A. Death from electrocution during autoerotic practice: case report and review of the literature. Am J Forensic Med Pathol 1998;19(2):190-3.
- Shields LB, Hunsaker DM, Hunsaker JC 3rd, Wetli CV, Hutchins KD, Holmes RM. Atypical autoerotic death: part II. Am J Forensic Med Pathol 2005;26(1):53-62.
- Sauvageau A, Racette S. Autoerotic deaths in the literature from 1954 to 2004: a review. J Forensic Sci 200;51(1):140-6.
- Yavuz MS, Aşırdizer M, Uluçay T, Zeyfeoğlu Y, Erbüyün K, Güllüçayır S. [Applied to emergency service due to industrial accidents]. Aşırdizer M, Yavuz MS, editörler. 6. Anadolu Adli Bilimler Kongresi Sözel ve Poster Bildiriler Kitabı. Manisa: Celal Bayar Üniversitesi Matbaası; 2007. p.102-7.
- Aşırdizer M, Yavuz MS, Güllüçayır S, Zeyfeoğlu Y, Erbüyün K, Uluçay T. [The cases applied to emergency service of Celal Bayar University Hospital due to home accidents]. Aşırdizer M, Yavuz MS, editörler. 6. Anadolu

Adli Bilimler Kongresi Sözel ve Poster Bildiriler Kitabı. Manisa: Celal Bayar Üniversitesi Matbaası; 2007. p. 108-13.

- Cawley JC, Homce GT. Occupational electrical injuries in the United States, 1992-1998, and recommendations for safety research. J Safety Res 2003;34(3):241-8.
- Chi CF, Lin YY, Ikhwan M. Flow diagram analysis of electrical fatalities in construction industry. Work 2012;41(Suppl 1):3757-64.
- Aşirdizer M, Yavuz MS, Albek E, Cantürk G. Infant and adolescent deaths in Istanbul due to home accidents. Turk J Pediatr 2005;47(2):141-9.
- Taylor AJ, McGwin G Jr, Davis GG, Brissie RM, Rue LW 3rd. Occupational electrocutions in Jefferson County, Alabama. Occup Med (Lond) 2002;52(2):102-6.
- Taylor AJ, McGwin G Jr, Brissie RM, Rue LW 3rd, Davis GG. Death during theft from electric utilities. Am J Forensic Med Pathol 2003;24(2):173-6.
- Aksoy E. [The injuries caused by electrical currents]. The Bulletin of Legal Medicine 1997;2(1):25-34.
- Akyıldız EÜ. [Histopathological findings in electrical lesions]. Turkiye Klinikleri J Foren Med 2007;4(2):68-73.